Confident Understood Inspired Kind Engaged Nurtured
Be Safe, Be Kind, Aim High

Home Learning Grid – Term 2 November 2020

Literacy
Reading

Reading is very important and hopefully something that you enjoy.
Read aloud with a grown up or older brother or sister at least 3 times each week. Make a list of the books or stories that you read.
They can be chapter books or short stories. It's up to you!

Draw a picture of something that happens in your favourite book/story or design a new cover for it.

Literacy
Writing

Write a short story or make a book for a younger child. (Someone who is not yet at school and is only just beginning to learn to read.)

You could;

- Retell a story that you already know.
- Make a counting book, teaching them to count to 10
- Create your own short story.

Remember – it should be colourful and quite simple. Not too many words on a page.

Your teacher will be happy to give you any paper that you need.

Numeracy / Maths
Improve your skills in counting in 2s, 5s and 10s

Choose a starting number and count in 2s, 5s or 10s from that number. Do some forwards and some backwards.
You can also practice sequencing numbers. Here are some for you to try:

3, 6, 9, -- --- ----- ----- 70, 68, 66, ---- ----

4, 8, 12 --- ----- ------- 2, 4, 6,, ---- -----

92, 102, 112, ---- ----- ----- 27, 28, 29, ----- -

Make up more of your own sequences.

HWB
Being a Good Friend

Everyone needs a friend. But what makes a good friend?
Think about the things that make someone a good friend.
Make a list of what you think are the most important things. (maybe 6 things)

Then make a diagram like the one on the right (or you can print it)
Then list the things that are most important to you.



Learning Across the Curriculum

Art Activity
Make a Leaf Man picture from Autumn Leaves.
This is a simple but fun activity.
You will need to collect leaves of various sizes and colours.
You then need a sheet of card or strong paper, glue, scissors and a felt pen to draw the eyes, nose and mouth.



Learning Across the Curriculum

Create an Egyptian Wordsearch
Make a list of words of things associated with Ancient Egypt. You will need about ten words.

(You will have to do some research to make sure that you spell the words correctly.)

Now print the attached sheet to make your own wordsearch.

(You can collect one from school if you are unable to print it)